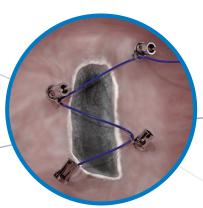




HeliX Tacks are designed with barbs for enhanced fixation in deep submucosal and intramuscular gastrointestinal tissue. Optimized length and flat driving tip delivers a low-profile suture-based construct.

Easily Span Difficult Defects

HeliX Tacks tethered with a polypropylene suture allow for independent, through-the-scope placement of fixation points, eliminating the challenge of spanning defects.



Precise Closure

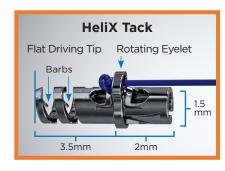
Applying suture tension approximates margins allowing for visual confirmation of defect closure prior to locking suture construct.

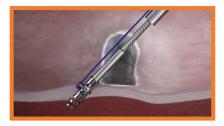


The Next Evolution

in defect closure

The X-Tack Endoscopic HeliX Tacking System allows for suture-based, deep submucosal and intramuscular-enhanced fixation through a standard gastroscope or colonoscope. Placing independent barbed HeliX Tacks, tethered with a single polypropylene suture, makes spanning defects easier. Applying suture tension approximates margins, allowing for visual confirmation of closure prior to locking the suture construct. Designed specifically for applications in the upper and lower gastrointestinal tract, X-Tack delivers precision to your defect closures.





First, pre-loaded HeliX Tack is placed into healthy tissue adjacent to the defect.



HeliX Tack is detached from the Driver.



Additional HeliX Tacks are re-loaded and inserted into the scope working channel.



Up to four HeliX Tacks are placed independently around the defect. Suture tension helps approximate margins.



Suture cinch facilitates final suture tension, locks construct, and cuts excess suture.



Final closure.

SKU	Description	Pkg Qty
XTACK-160-H	X-Tack™ Endoscopic HeliX Tacking System (160cm)	3 Units
XTACK-235-H	X-Tack™ Endoscopic HeliX Tacking System (235cm)	3 Units
CNH-C01-213-L	Suture Cinch - Long	6 Units
CNH-G01-000	OverStitch™ Suture Cinch	6 Units
ES26165	Ensizor® Endoscopic Scissors (165cm length)	3 Units
ES26235	Ensizor® Endoscopic Scissors (235cm length)	3 Units

Contact Customer Service (855) 551-3123 to place an order.

To learn more about X-Tack visit: X-Tack.com

